

Programme Code: 2PAEDU

Course: Teacher Education: Perspectives,

Prospects and Innovations

Course Code: CC10A

Unit: III

Topic: Micro Teaching



Dr. I. Muthuchamy

Professor

Department of Educational Technology

Bharathidasan University

Tiruchirappalli-23

presentation NOTES

INTRODUCTION

- Micro teaching
 - A method of teacher training/ teaching technique, .
 - Simplifies the complex teaching process so that the student-teacher can cope with it.
 - Scaled Down Teaching Encounter
 - Teaching reduced in Class size, Concept, time and number of pupils.

General Teaching Skills- Allen & Ryan

- 1. Stimulus Variation
- 2. Set induction
- 3. Closure
- 4. Silence and non-verbal cues
- 5. Reinforcement of student participation
- 6. Fluency in asking questions
- 7. Probing questions

General Teaching Skills- Allen & Ryan

- 8. Higher order questions
- 9. Divergent questions
- 10. Recognizing attending behavior
- 11.Illustrating and use of examples
- 12.Lecturing
- 13. Planned repetition
- 14. Completeness of Communication

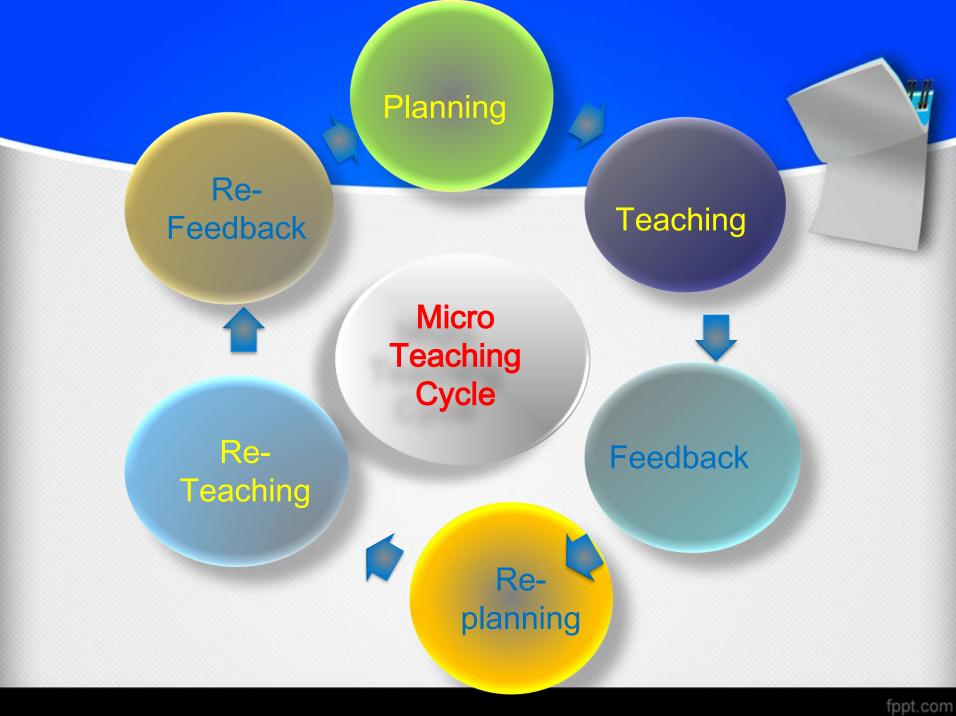
Micro Teaching Process

Class size → reduced to about 5-10 pupils.

 Length of the lesson → reduced to about 5-10 minutes.

Components of Micro Teaching

- The teacher trainee
- Students [5-10]
- Observers [2]
- Supervisor [Teacher Educator 1]



I. Planning

- Selection of a particular skill
- Presentation of a model demonstration lesson- a particular skill
- Observation of the model lesson
- Criticism of the model lesson
- Preparation of the micro lesson plan

II. TEACHING



- Peer/college Supervisors
- Ratings based on frequencies
- Can be recorded in a tape recorder or on a videotape

Coding Proforma – Skill of Stimulus Variation

	Nell to the second seco											
Components	1 st minute		2 nd minute		3 rd minute		4 th minute		5 th minute		6 th minute	
	30 sec	30 sec	30 sec	30 sec	30 sec	30 sec	30 sec	30 sec	30 sec	30 sec	30 sec	30 sec
Teacher Movement												
Teacher Gestures												
Change in Speech Patterns												
Shifting Sensory Focus												
Pause												
Others (Specify)												

III. Feedback



- Individual feedback to student teachers.
- Include the tallies and ratings on observation schedule
- Interpretation about the performance.

Microteaching Setting

1. Time							
a. Teach	6 Minutes						
ь. Feedback	6 Minutes						
c. Re-Plan	12 Minutes						
d. Re-Teach	6 Minutes						
e. Re-Feedback	6 Minutes						
	36						
Minutes							
2. No. of student teachers in a	10						
group							
3. Supervisor(s)	1 or 2						
4. Feedback by the peer supervisor(s)							

Teaching Skills - by B.K.Passi

- Writing instructional objectives
- 2. Introducing a lesson
- 3. Fluency in questioning
- 4. Probing questions
- 5. Explaining
- 6. Illustrating with examples
- 7. Stimulus Variation

- Silence and non-verbal cues.
- 9. Reinforcement
- 10. Increasing pupil participation
- 11. Using black-board
- 12. Achieving closure
- 13. Recognising attending behaviour

TEACHING SKILLS

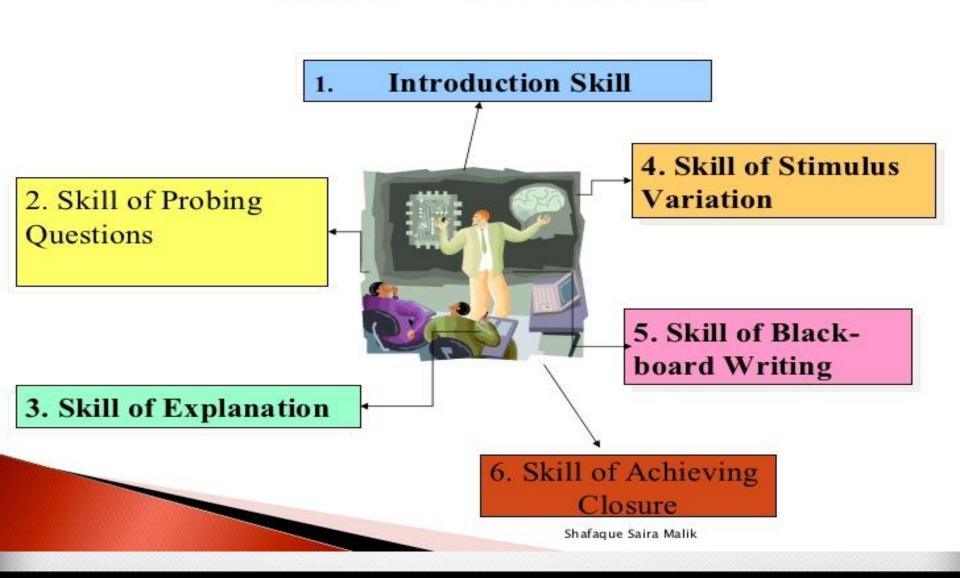
- PLANNING STAGE
- INTRODUCTORY STAGE
- PRESENTATION STAGE
- CLOSING STAGE

- Writing instructional objectives
- Organizing the content
- Introducing the lesson
- Presentation skills
- Questioning skills
- Aid using skills
- Management skills
- · Achieving closure
- Giving assignments
- Evaluating the pupil's progress
- Diagnosing pupil learning difficulties and taking remedial measures

Major Skills of Microteaching practiced in Teacher Training Institutions

- Skill of Introducing a Lesson
- Skill of Explaining
- Skill of Stimulus Variation
- Skill of Questioning
- Skill of Reinforcement
- Skill of Illustration
- Skill of Black Board Writing
- Skill of achieving closure

Skills of Micro Teaching



Skill of Introducing a Lesson



Skill of Introducing a Lesson

Linking with past experiences

link between introduction and main parts

 Use of appropriate devices/ techniques like questioning, examples, etc.

Skill of Explaining



Skill of Explaining



- Using beginning and concluding statement
- Using explaining links
- Questions to test students understanding
- Questions followed by correct responses

Skill of questioning



 I keep six honest serving men, They taught me all I know Their names are what why when how where & who

Skill of Questioning



Questions

Introductory or preliminary questions

Developing Questions

Recaptulatory questions

Evaluating or Testing Questions

Skill of Questioning



Levels of questions

Lower Order Level

Middle Order Level

Higher Order Level

SKILL OF REINFORCEMENT





SKILL OF REINFORCEMENT

 Positive Verbal Reinforcement 'Good', 'Fair', 'Excellent'

 Positive Non verbal reinforcement Smiling, nodding the head, clapping, asking the students to clap

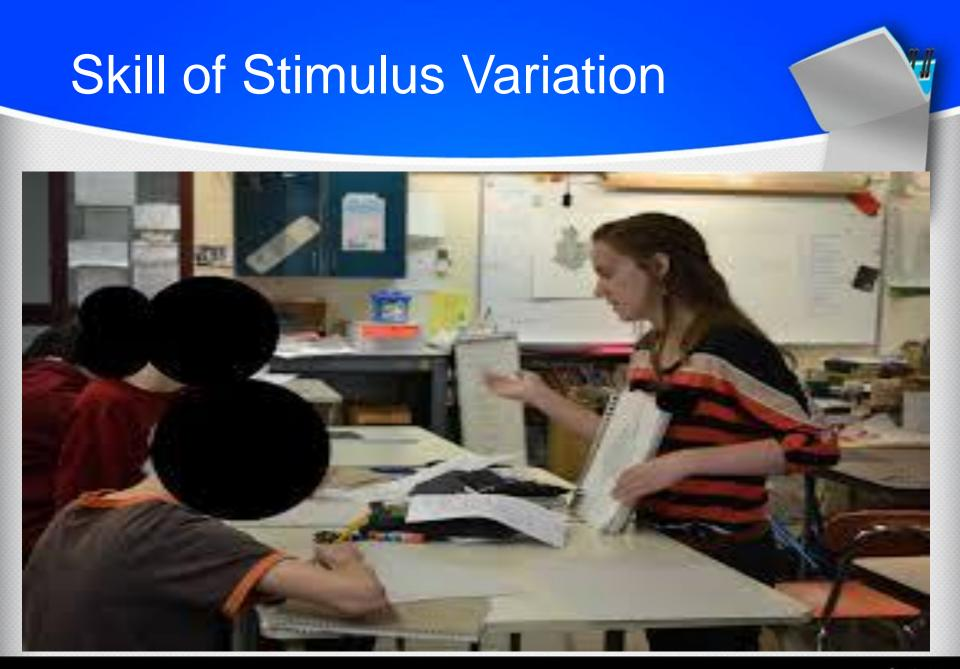
Negative Verbal

'No', 'Wrong',' stop it'

- Negative Non verbal
- Beating, raising the eyebrows

Skill of Stimulus Variation

- Teacher movement
- Teacher gestures
- Change in voice
- Focusing
- Change in the interaction pattern
- Pausing
- Student's physical participation
- Aural visual switching



SKILL OF ILLUSTRATION

- Formulating simple examples
- Formulating interesting examples
- Formulating relevant examples
- Linking examples with day- to-day life

SKILL OF ILLUSTRATION



Skill of Black Board Writing



Skill of Black Board Writing

I. Legibility of Handwriting

- Adequate spacing between two letters
- Adequate spacing between two words
- The size of the letter is large enough to be read from the far end of the room
- The Size of the capital letter is just bigger than the small letter
- All the capital letters are same size
- All the small letters are of the same size

II. Neatness in blackboard writing

- The words and sentences written are parallel to the base of the blackboard
- Adequate spacing between the lines
- Retention of relevant matter on the blackboard

III. Appropriateness of Written work on the Blackboard

- Continuity in the points
- Brief and simple points
- Underlining the important points
- Use of color chalk pieces
- Diagrams drawn
- Simple, large, clear and proportionate size diagrams

Skill of Achieving Closure

- Questions and statements by the teacher related to the consolidation of the major points covered during the lesson
- Opportunities provided by the teacher to the pupils for linking the present knowledge with the past knowledge.
- Opportunities provided by the teacher to the pupils for applying the knowledge gained during the lesson to the new situations.
- Opportunities provided by the teacher to the pupils for linking the present knowledge with the pupils' future learning

INTEGRATION OF SKILLS

 Bridge the gap between micro teaching and macro teaching

Micro teaching ---- Link Lesson --- Macro teaching

